

SOIL MECHANICS TESTING MADE EASY

RESUNANT CULUMN

Combined resonant column and torsional shear device

Standards ASTM D4015

RESUNANT CULUMN

Stainless steel cell

with acrylic transparent cylinder won't rust or corrode, increasing your equipment longevity.

Highly accurate LVDT

axial displacement transducer.

ELECTROMAGNETIC DRIVE SYSTEM

with eight coils for dynamic excitation from the top of the specimen. It includes two proximity transducers to monitor the rotation of the top cap assembly.



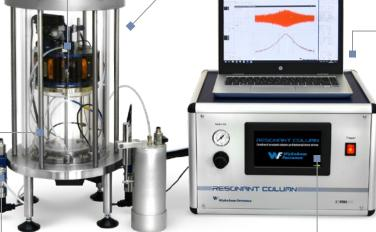
Internal floating frame

for assembling the

electrical motor that applies torsional loads. **Suitable for 50 mm sample** as standard, as optional adapter for 38 mm diameter sample.

Upper and bottom drainage

guarantees proper sample saturation.



Compact unit connected to laptop PC contains all control, power supply and electrical

and pneumatic devices.
This system contains
also the air actuators
(I/P converters and the
amplification equipment).

Pressure transducers

for pore pressure measurement.

High-sensitivity volume change device with high-precision LVDT transducer.

Intuitive high resolution 7"color touchscreen display

makes cell, back and pore pressure easy to monitor.

Technical specifications

Maximum torque: 1.5 Nm

Maximum angular deformation: 10°

Maximum cell and back pressure: 1 MPa.

10 channels signal conditioning unit

USB data acquisition and signal generation board

Two electro-pneumatic converters for cell and back pressure

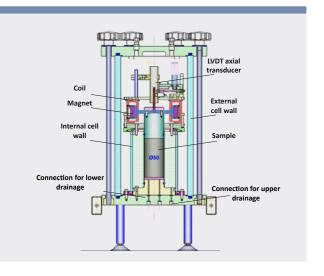
Excitation frequency: Dynamic (RC) 1-300 Hz;

Cyclic (TS) from 0 to 50 Hz

Dimension: Control Box 51 x 45 x 35 cm (H x W x D);

Cell 55 x 27 cm (H x diam.)

Weight: approx. 50 kg



Software

The complete system includes a high quality PC supplied with pre-installed intuitive Windows-based software that allows you to perform both Resonant Column and Torsional Shear tests. The test stages are as follows:

SATURATION

Ramp of cell pressure/back pressure is applied facilitating the air to dissolve for a complete saturation of the specimen. All the pressure readings are shown in real time using a intuitive high resolution colour display

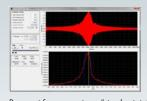
ISOTROPIC CONSOLIDATION

The confining pressure is applied through the cell pressure until the soil is consolidated when pore pressure is dissipated and volume change is negligible.

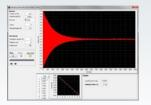
RESONANT FREQUENCY

The soil specimen is restrained at the bottom and dynamically excited at the top. The generated frequency is up to 300 Hz and is increased automatically in "steady-state" mode by steps (RC discrete) or continuously (RC chirp), or in "free-decay" mode by only an initial frequency. Since the frequency of the input signal varies, the dynamic response of the specimen results in a varying motion amplitude. The secant shear modulus G is determined by the resonant frequency. The damping ratio D can be evaluated with two methods:

- In the frequency domain, from the complete frequency response of the soil specimen (half-power bandwidth)
- In the time domain, from free-vibration decay curve that is generated by shutting off the driving power (logarithmic decrement method).



Resonant frequency stage: "steady-state"



Resonant frequency stage: "free-decay"

RC CONTINUOUS SWEEP — CHIRP

The technique used is the stimulation of the sample with a signal in which the frequency increase linearly with time.

RANDOM VIBRATION EXCITATION

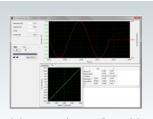
The transfer function of a system may be obtained using random noise as an excitation. A torque narrow band random signal, applied to the specimen, allows dynamic properties analysis at very small strain where standard tests are less accurate.

FREE DECAY

The technique used is the stimulation of the sample with a signal of frequency equal to or near the resonant frequency. After a certain period of time the specimen is left free to oscillate and acquires the resulting transition.

TORSIONAL SHEAR

The soil specimen is deformed cyclically at low frequency (maximum 10 Hz), whilst continuously monitoring torque and deformation. A sinusoidal current is applied while amplitude is increased. The system records the torsional stress and strain values displaying Hysteresis cycles from which secant shear modulus G and damping ratio D are determined.



TORSIONAL SHEAR

The technique used is the input torsional rotation through a sinusoidal current applied to the coils.





Cyclic Simple Shear





Wykeham Farrance Customer Care

At Wykeham Farrance, we are proud of our products.

As a valued customer of Wykeham Farrance, you will receive continuous, expert support and advice for your instrument. Furthermore, we offer full installation and training in the correct operation of your soil testing equipment.

For support from our expert Customer Care Team, contact your local Wykeham Farrance distributor or email **wfsupport@controls-group.com**.

Visit our website for more information www.controls-group.com/wf.



www.controls-group.com/wf

Contact us

Wykeham Farrance

E wfsales@controls-group.com www.controls-group.com/wf

CONTROLS GROUP

Controls Group

T +39 02 92184 1

F +39 02 92103 333

 $\textbf{E} \ sales@controls-group.com$

www.controls-group.com

Italy (HEAD OFFICE)

www.controlsitalia.it

Mexico

www.controls.com.mx

UK

www.controlstesting.co.uk

Australia

www.controls-group.com

Poland

www.controls.pl

USA

www.controls-usa.com

France

www.controls.fr

Spain

www.controls.es